


## PRODUCT FEATURES

- New intelligent control circuit dedicated to saving power and water consumption.
- Inbuilt safety features freeze cycle back up timer, defrost back up, low voltage & high amp protector.
- New 7 segment operational display panel for ease of use.
- Unique closed cell water circuit for ulitmate contamination protection.
- Durable stainless steel exterior.
- Easily accessible and cleanable air filters reduce costly callouts.
- Exceptionally hard crystal clear cubes that melt slowly.
- Auto rinse and flush cycle.
- 3 year parts and labour warranty on entire unit, 5 year (parts only) on compressor & air cooled condenser coil.

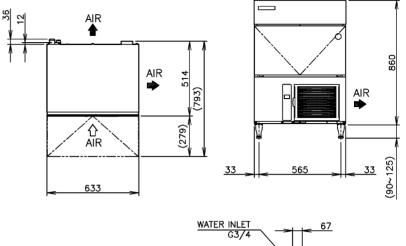


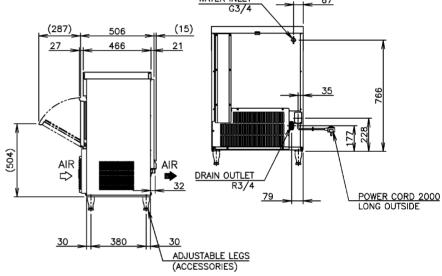
Ice Type: Big Cube XXL

Size: 48 x 48 x 58mm / 110g



## TECHNICAL DRAWING





## PRODUCT SPECIFICATION

Production Capacity	Approx. 40kg @10°C Air temp; 10°C Water
per 24hours	Approx. 33kg @ 21°C Air temp; 15°C Water
	Approx .25kg @ 32°C Air temp; 21°C Water
Max Storage Capacity	Approx. 26kg
Freeze Cycle Time	Approx. 62 Min
Ice Production Per cycle	Approx. 1.44kg/12pcs
Dimensions	633mm (W) x 506mm (D) x 950mm (H)
	(Units include adjustable legs 90-125mm)
Cooling	Air
Weight Net/Gross (kg)	53 / 61
AC Supply Voltage	1 PHASE 220-240V 50Hz
Amperage	Running: 2.5A Rated: 2.5A Starting: 15A
Refrigerant Charge	R134a / 230g
Operating Conditions	Ambient Temp.: 1-40°C
	Water Supply Temp.: 5-35°C
	Water Supply Pressure: 0.07-0.8MPa (0.7-8bar)
	Voltage Range: Rated Voltage ±6%









